<u>A PARENT'S GUIDE TO SUPPORTING THEIR</u> <u>CHILD THROUGH THEIR</u>





INFORMATION INCLUDED FOR PARENTS:	
GCSE INFORMATION AND KEY DATES	PAGE 2
WHAT IS A REVISION TIMETABLE AND HOW DOES MY CHILD CREATE ONE?	PAGE 3
HOW DOES MY CHILD KNOW "WHAT" TO REVISE?	PAGE 4
WHAT CAN MY CHILD USE TO REVISE?	PAGE 4
WHAT DOES "ACTIVE" REVISION LOOK LIKE AND WHAT CAN I DO TO SUPPORT MY CHILD?	PAGE 5
TOP TIPS FOR PARENTS ON HOW TO KNOW IF REVISION IS EFFECTIVE	PAGES 6-7
WHAT EQUIPMENT DOES YOUR CHILD NEED FOR THEIR EXAMS?	PAGE 8
POST 16 OPTIONS	PAGE 9

GCSE INFORMATION AND KEY DATES

Pre-Public Exams

 The next round of Pre-Public exams start on 19th February 2024 – students will have February half term to revise. They will prepare a revision timetable during Form Time and should follow this during the evenings before half term, and during half term itself – you can ask to see this as parents to ensure they are following it

GCSE Summer Exams

- GCSE Exams start on 3rd May 2024 and the final exam takes place on 19th June 2024 (please do not book holidays before 26th June 2024 as students need to be available until this date this is the exam boards contingency date)
- All students will be emailed a <u>personalised</u> exam timetable to their school email (April 2024), which they should use to build their GCSE revision timetable
- GCSE Revision Timetables: students will receive a blank revision timetable and will fill this in during Form Time according to their GCSE exams. They will be taught how to plan for revision leading up to the date their exam takes place. They should use this revision plan at home to guide them but also enabling parents to check that revision is taking place
- Please ensure your child attends all exams in full school uniform (including their tie, blazer and school shoes) and most importantly, has all the correct equipment for each of their exams

GCSE Results Day is on Thursday 22nd August 2024

Post 16 Options

- Sir Graham Balfour Sixth Form application deadline was: 31st January 2024 see Mrs R Jones for more information
- Students choosing to enroll on a college course as opposed to joining our Sixth Form should be choosing a course that is a Level 3 (Level 3 is the next level above GCSE level) and should not be accepting Level 1 or 2 course offers unless the course is a vocational course
- See final page for more information

WHAT IS A REVISION TIMETABLE AND HOW DOES MY CHILD CREATE ONE?

A REVISION TIMETABLE IS A TOOL FOR MANAGING STUDY TIME AND EXAM PREPARATION

WHAT SHOULD A REVISION TIMETABLE INCLUDE IN ORDER TO BE EFFECTIVE?

- IT SHOULD BREAK DOWN REVISION INTO SMALL CHUNKS
- IT SHOULD SPECIFICALLY IDENTIFY WHAT YOUR CHILD INTENDS TO REVISE/STUDY AND FOR HOW LONG
- IT SHOULD NAME TOPICS/UNITS, INSTEAD OF IDENFIYING GENERIC SUBJECTS LIKE "ENGLISH" OR "MATHS"
- IDENTIFY THE TOPIC AND WHAT REVISION STRATEGY IS BEING USED: ENGLISH + CREATE MINDMAP
- REVISION BREAKS/TIME OUT SHOULD BE INCLUDED

HERE IS AN EXAMPLE OF AN EFFECTIVE REVISION TIMETABLE



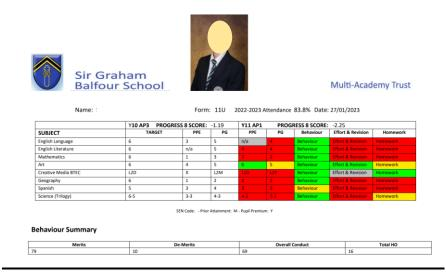
	Monday 22 nd May	Tuesday 23 rd May	Wednesday 24 th May	Thursday 25 th May	Friday 26 th May
EXAMS this WEEK					
4pm	English Literature – Romeo and Juliet Characters <u>Mindmap</u>	Science Biology – infection and response cue cards	Psychology – memory knowledge organiser		
4.30pm	English Literature – Romeo and Juliet Characters Mindmap	Science Biology – infection and response cue cards	Psychology – memory knowledge organiser		
5pm	English Literature – Romeo and Juliet Characters Mindmap.	Science Biology – exam questions on infection and response	Psychology – memory knowledge organiser	Geography – <u>mindmap</u> on Natural Hazards	
5.30pm	BREAK - gym	Maths Paper 1 – Past Paper	Psychology – memory knowledge organiser	Geography – <u>mindmap</u> on Natural Hazards	
6pm	BREAK – gym	Maths Paper 1 – Past Paper		Geography – <u>mindmap</u> on Natural Hazards	Prepare revision materials and notes for Saturday morning
6.30pm	English Literature – character exam question (50 mins)	Maths Paper 1 – Past Paper		Geography – <u>mindmap</u> on Natural Hazards	Prepare revision materials and notes for Saturday morning
7pm	English Literature – character exam question (50 mins)	Maths Paper 1 – Past Paper		English Language – Paper 2, Section B Past Exam Question	OUT WITH FRIENDS
7 30	Carllel Designed Streets and	DDFAV		Earlish Lander Dans 2 Carthan	

YOUR CHILD HAS BEEN PROVIDED WITH A BLANK ONE OF THESE

TOP TIP: MAXIMISE REVISION TIME BY GETTING YOUR CHILD TO PREPARE THEIR REVISION MATERIALS THE NIGHT BEFORE

HOW DOES MY CHILD KNOW WHAT TO REVISE?

STEP 1: STUDENTS SHOULD REVIEW THEIR PROGRESS USING THEIR MENTORING SHEET (SEE AN EXAMPLE OF THIS BELOW) AND ANY IN-CLASS ASSESSMENTS

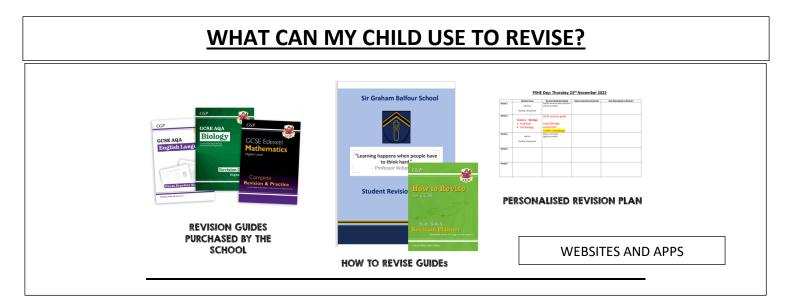


STEP 2: STUDENTS THEN USE THEIR MENTORING SHEETS AND IN-CLASS ASSESSMENTS TO IDENTIFY SUBJECT AREAS AND SPECIFIC TOPICS TO REVISE. THEY WRITE THESE ON THEIR REVISION TIMETABLE

- 1. STUDENTS SHOULD USE THEIR MENTORING SHEETS/CLASS ASSESSMENTS TO IDENTIFY THEIR WEAKEST AREAS FIRST
 - 2. CREATE A REVISION TIMETABLE TO ADDRESS THESE AREAS
 - 3. REMEMBER WRITE DOWN A SPECIFIC TOPIC AND A REVISION STRATEGY

"Romeo and Juliet Characters – mindmap"

"Components of Fitness - knowledge organiser"



WHAT DOES "ACTIVE" REVISION LOOK LIKE AND WHAT CAN I DO TO SUPPORT MY CHILD?

1. CREATE AN ORGANISED REVISION SPACE FOR YOUR CHILD TO REVISE)AVOID LOUD MUSIC, MOBILE PHONES AND THE TV BEING ON)





MAKE REVISION "VISIBLE"

Displaying post-itnotes with key dates/terms and information on the wall is good for memory

2. "ACTIVE REVISION" IS WHERE STUDENTS DON'T SIMPLY JUST READ THEIR CLASSNOTES AND REVISION GUIDES BUT **DO/CREATE** SOMETHING WITH THAT KNOWLEDGE


GET YOUR CHILD TO FOLLOW THE REVISION STRATEGIES IN THE 'STUDENT REVISION GUIDE'	Sir Graham Balfour School
TOP TIP 1: KNOWLEDGE ORGANISERS	
TOP TIP 2: FLASHCARDS	"Learning happens when people have to think hard." - Professor Robert Coe
	Student Revision Guide
TOP TIP 3: MINDMAPS	Learning, working, succeeding together

FIND THE "STUDENT REVISION GUIDE" ON OUR SCHOOL WEBSITE

Sir Graham Balfour website > Student Tab > Y11 Revision Strategies


TOP TIPS FOR PARENTS ON HOW TO KNOW IF REVISION IS EFFECTIVE

1. ASK YOUR CHILD ABOUT THEIR REVISION AND UNDERSTANDING



2. LOOK AT YOUR CHILD'S REVISION AND COMPARE IT TO THE EXAMPLES IN THE 'STUDENT REVISION GUIDE'

A SET OF CUE CARDS SHOULD LOOK SOMETHING LIKE THIS – A QUESTION ON ONE SIDE AND ANSWERS ON THE BACK

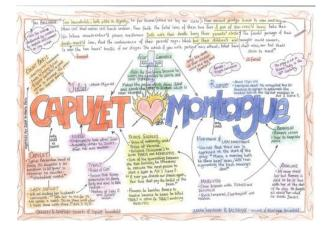


Work through a set of cue cards with key information linked to your question. You can use as many cards as you need as long as the information is KEY.

A MINDMAP SHOULD LOOK SOMETHING LOOK LIKE THIS:

Tip 4: Mind Maps

- 1. Write the MAIN TOPIC in the middle of the paper and draw a ring around it.
- For each KEY POINT draw a branch out from the main topic.
 Write a KEY WORD or PHRASE on each branch.
- write a KEY WORD of PHRASE on each branc
 Build out further branches and add DETAILS.
- 5. Use pictures and words (Dual Coding) rather than loads of writing copied from your notes.



3. CHECK THAT YOUR CHILD IS FOLLOWING THEIR REVISION TIMETABLE

	Monday 22 ⁻⁴ May	Tuesday 23 ⁻⁴ May	Wednesday 24" May	Thursday 25 th May	Friday 26 th May
EXAMS this WEEK					
4pen	English Literature – Romeo and Juliet Characters Mindmas	Science Biology - infection and response cue cards	Psychology – memory knowledge organiser		
L30pm	English Uterature – Romeo and Juliet Characters 60000080	Science Biology – infection and response cue cards	Psychology – memory knowledge organiser		
Spm	English Literature – Romeo and Juliet Characters (bljodctab)	Science Biology – exam questions on infection and response	Psychology – memory knowledge organiser	Geography – <u>(biologia)</u> on Natural Hazards	
5.30pm	BREAK - gym	Maths Paper 1 – Past Paper	Psychology – memory knowledge organiser	Geography - (bio)(top) on Natural Historia	
6pm	BREAK - gym	Maths Paper 1 - Past Paper		Geography - mindmap on Natural Hecards	Prepare revision materials and notes for Saturday morning
L.3Open	Erglish Literature – character exam question (50 mins)	Maths Paper 1 - Past Paper		Geography - <u>géogoge</u> on Natural Hazards	Prepare revision materials and notes for Saturday morning
7pen	English Literature – character exam speanion (50 mins)	Maths Paper 1 – Past Paper		English Language – Paper 2, Section 8 Past Exam Question	OUT WITH FRIENDS
7.30pm	English Literature – character exam question (50 mins)	BREAK		English Language – Paper 2, Section 8 Past Exam Question	OUT WITH FRIENDS
Bpen	Science Biology – cell biology, re- read cue <u>cards</u>	BREAK	English Language – Section B – describe the scene using the picture and my success <u>criteria</u>	English Language – Paper 2, Section 8 Past Exem Question	OUT WITH FRIENDS
8.30pm			English Language – Section B – describe the scene using the picture and my success <u>orheria</u>		OUT WITH FRIENDS
Spm			English Language – Section B – describe the scene using the picture and my success <u>priveria</u>		OUT WITH FRIENDS
9.30pm					

4. PROGRESS BOOSTER: MAKE SURE YOUR CHILD DEDICATES TIME TO PAST PAPERS AND WRITING WRITTEN RESPONSES. THEY SHOULD HAVE A GO AT FULL EXAM PAPERS AND EXTENDED PIECES OF WRITING



Fugue 1/m Protecting Protectionants
Fugue 1/m Protecting Protectionants
Fugue 2/m Protecting Protecting
Fugue 2/m Protecting Protecting
Fugue 2/m Protecting Protecting
Fugue 2/m Prote

Visit the Pearson website for the GCSE Summer Exams timetable

Google: Pearson GCSE Summer Exam Timetable

Or use this link:

https://qualifications.pearson.com/en/support/support-topics/exams/exam-timetables.html

Visit Revision World for Past Papers

Google: Revision World Past Papers

Or use this link:

https://revisionworld.com/gcse-revision

5. SUPPORT YOUR CHILD WITH EXAM STRESS BY REMINDING THEM IT IS COMPLETELY NORMAL TO FEEL WORRIED/NERVOUS AND USE THE TIPS BELOW

Fruit and vegetables Meat. fish. eggs. beans Fatty and Sugary foods	7-8 hours The amount of sleep you should have a night	
EAT WELL	GET ENOUGH SLEEP	TALK IT THROUGH

OTHER USEFUL WEBSITES AND APPS FOR REVISION INCLUDE:



www.bbc.co.uk/bitesize	inte
mrbruff.com	sen
Mr Salles English	time
GCSE Learning and Revision	BBC
Physics & Maths Tutor	ww
(physicsandmathstutor.com)	Соо
23 Equations	ww
Freesciencelessons - YouTube	ww
	Oui

Science | Revision World

- ernetgeography
- ecalearning.com
- eforgeography

C Bitesize

w.bbc.co.uk/bitesize

olgeography

w.mathswatch.co.uk

w.mathsgenie.co.uk/gcse Quizlet

WHAT EQUIPMENT DOES MY CHILD NEED FOR THEIR EXAMS?



Specific Equipment				
Maths	Science	Geography	Business Studies	
BLACK PENS PENCIL RULER RUBBER PROTRACTOR PAIR OF COMPASSES SCIENTIFIC CALCULATOR	BLACK PENS PENCIL RULER RUBBER PROTRACTOR SCIENTIFIC CALCULATOR	BLACK PENS PENCIL RUBBER 15cm RULER CALCULATOR	BLACK PENS PENCIL RULER RUBBER CALCULATOR	
Å				

POST 16 OPTIONS

YOUR CHILD HAS TO STAY IN EDUCATION UNTIL THEY ARE 18 YEARS OLD

THEREFORE, THEIR OPTIONS ARE:

- A-LEVELS AT SIR GRAHAM BALFOUR SIXTH FORM (OR AT ANOTHER PROVIDER)
- COLLEGE
- APPRENTICESHIP

A-LEVEL ENTRY REQUIRMENTS

7 GRADE 4S OR ABOVE ENGLISH AND MATHS AT A GRADE 4 OR ABOVE HIGHER GRADES IN THE SUBJECTS YOU WANT TO STUDY



COLLEGE ENTRY REQUIREMENTS

ENGLISH AND MATHS AT A GRADE 4 OR ABOVE (OR STUDENTS WILL BE MADE TO RESIT AT COLLEGE)

ENROL ON A LEVEL 3 COURSE



APPRENTICESHIP

ENGLISH AND MATHS AT A GRADE 4 OR ABOVE (OR STUDENTS WILL BE MADE TO RESIT)



VISIT OUR CAREERS WEBSITE FOR FURTHER ADVICE/INFORMATION:

STUDENT TAB>CAREERS

WHY IS IT SO IMPORTANT THAT YOUR CHILD CHOOSES A LEVEL 3 COURSE AT COLLEGE?

A Level 3 course is "above" GCSE level, which shows they have progressed onto Post 16 Education

A Level 2 course is the same "level" as GCSE and therefore means they are repeating KS4

We therefore want to encourage all students to enrol on Level 3 courses and not accept lower entry offers

The only Level 1/2 course offers that students should accept are for practical courses such as: bricklaying, carpentry, hairdressing or moto-mechanics